


2023/2024 ANNUAL RESULTS HONMA GOLF LIMITED (6858.HK)

Jun. 2024

ONE OF THE MOST PRESTIGIOUS AND ICONIC BRANDS IN THE GOLF INDUSTRY





DISCLAIMER

You must read the terms, conditions, limitations, notifications, restrictions, acknowledgments and representations in the following (the "Terms") before reading or making any other use of this presentation. In reading or making any other use of this presentation, you acknowledge and agree to be bound by the following Terms. These materials, and any further information made available to you during this presentation, are fully based on information that has already been in public domain. Honma Golf Limited (the "Company") will not be discussing or providing any information or materials which are not already in the public domain. This presentation, the materials contained herein, and any further information made available to you, may not be copied, reproduced or redistributed to any other person in any manner or published, in whole or in part, for any purpose, at any time, without the prior written consent of the Company. You will return to the Company all materials provided to you at the end of this presentation. This presentation does not purport to provide a complete description of the matters to which it relates. No representation, warranty or undertaking, express or implied, is or will be made or given by, and no responsibility or liability is or will be accepted by, any person (for the avoidance of doubt, including but not limited to, the Company, its subsidiaries, affiliates, controlling persons, directors, officers, employees, agents, representatives or advisers of any of the foregoing), with respect to the accuracy, reliability, correctness, fairness or completeness of this presentation or its contents or any oral or written communication in connection with this presentation. In addition, any analyses included herein are not and do not purport to be appraisals of the assets, stock or business of the Company or any of its holding companies, subsidiaries or other affiliates. Nothing contained in this presentation is, or shall be, relied upon as a promise or representation as to the future or as a representation or warranty otherwise. Nothing in this presentation constitutes or forms part of, or should be construed as constituting or forming part of, any regulatory, valuation, legal, tax, accounting, investment, or other advice. Nothing in this presentation constitutes or forms part of, or should be construed as constituting or forming part of, any recommendation, solicitation, offer or commitment to purchase, sell, subscribe for or underwrite any securities by any party, or to extend any credit or provide any assurance to you or to enter into any transaction. You should consult with such advisers as you deem necessary to assist you in making any investment decision with respect to the Company, including, but not limited to, your accountants, investment advisors and legal and/or tax experts. None of the Company, its subsidiaries, affiliates, controlling persons, directors, officers, employees, agents, representatives or advisers of any of the foregoing shall have any liability (in negligence or otherwise) in respect of the use of, or reliance upon, the information contained herein by you or any person to whom the information herein is disclosed. The contents of this presentation are subject to corrections or changes at any time without further notice. The information contained in these materials also contains certain forward-looking statements, which are based on various assumptions and subject to risks and uncertainties. In light of these assumptions, risks, and uncertainties, the future facts, events and circumstances described in these materials may not occur and actual results could differ materially and adversely from those anticipated or implied in the forward looking statements. The forward-looking statements are not a guarantee of future performance. Each of the Company, its subsidiaries, affiliates, controlling persons, directors, officers, employees, agents, representatives or advisers of any of the foregoing assumes no obligation to (1) provide access to any additional information, (2) correct any inaccuracies in this presentation, or (3) update or otherwise revise this presentation, for any reason whatsoever, including without limitation to reflect new information, events or circumstances that arise, occur or become known after the date of this presentation. This presentation is for information purposes only and does not constitute an offer or invitation for the sale or purchase of any security. Any such offer or invitation will be made solely through a prospectus or offering circular in compliance with applicable laws and any decision to purchase or subscribe for any security should be made solely on the basis of the information contained in such prospectus or offering circular issued in connection with such offer or invitation.






HONMA 2023/2024 ANNUAL RESULTS

01 HONMA

- 02 PERFORMANCE OVERVIEW
- **O3** BUSINESS HIGHLIGHT
- 04 FINANCIAL REVIEW
- 05 OUTLOOK
- 06 APPENDIX



01 HONMA




HOMA

#1 PREMIUM GOLF BRAND FOUNDED IN JAPAN IN 1959 67 YEARS OF DEDICATIONS TOWARDS QUALITY AND CRAFTSMANSHIP THE ONLY VERTICALLY INTEGRATED GOLF COMPANY IN THE WORLD



IN-HOUSE R&D AND CLUB MANUFACTURING

- 200 R&D personnel and skilled craftsmen operating out of 163,000 m² of manufacturing base in Sakata, Japan
- Advanced and sophisticated design and manufacturing capacity, housed under one roof



- Diversified range of premium golf products
- Club portfolio focusing on super-premium and premium-performance consumer segments
- **Comprehensive range of non-club products** including balls, apparels and accessories



COMPREHENSIVE CLUB AND **NON-CLUB PRODUCT PORTFOLIO**

EXTENSIVE DTC + **DISTRIBUTION NETWORK**

- Presence in over 50 countries
- Unique omni channel, 95 self-operated stores overlayed with 3,713 third party POSs
- Fast growing E-commerce business in China, Japan and the US









O2 PERFORMANCE OVERVIEW



In FY2024, the golf industry witnessed increased market competition and adjustments in both participation and willingness to pay resulting from global economic situations and slowdowns in certain parts of the world.

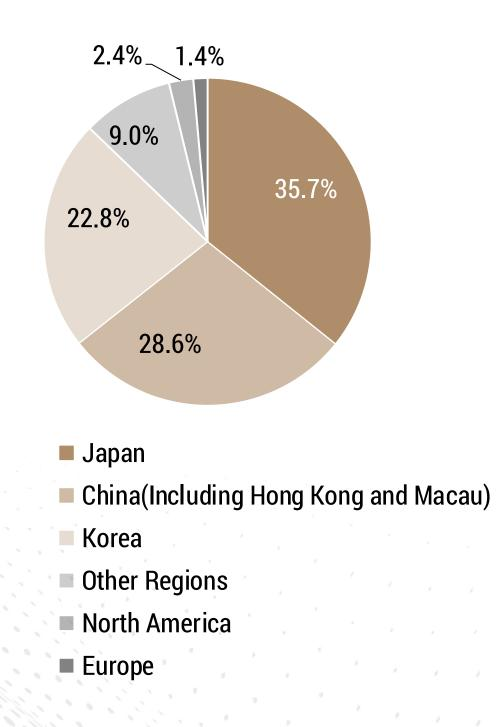
Despite unfavorable market conditions, HONMA continued to drive profitable sales growth, re-strategised its distribution channel to grow profitable sales and achieved robust bottom line growth as well as net margin improvement, reconfirming HONMA's brand equity and resilience.

KEY FINANCIALS	Full Year Ended 31 Mar 2024	Change vs Full Year Ended 31 Mar 2023
Net Sales	JPY 26,223 MM / USD 182.6 MM ⁽¹⁾	-11.1% (constant currency: -12.8%)
Gross Profit Margin	51.2%	+0.4pp
EBITDA - EBITDA Margin	JPY 7,285 MM / USD 50.7 MM ⁽¹⁾ 27.8%	+22.0% +7.5pp
Net Profit - Net Profit Margin	JPY 4,828 MM / USD 33.6 MM ⁽¹⁾ 18.4%	+48.3% +7.4pp
Reported Earnings Per Share	JPY 7.97 / 0.43 HKD ⁽³⁾	+48.3%
Net Operating Cash Flow	JPY 5,416 MM / USD 37.7 MM ⁽¹⁾	+47.3%
Net Cash Position	JPY 9,627 MM / USD 64.0 MM ⁽²⁾	+41.7%
Proposed Dividend	Proposed Final: JPY 1.50 /share Declared Interim: JPY 1.50 /share (Full Year Dividend Ratio: 37.6%)	
	Note (1) Exchange rate: 1 USD = 143.62 JPY	(2) Exchange rate: 1 USD = 150.45 JPY (3) Exchange rate: 1 HKD = 18.35 JPY

PERFORMANCE OVERVIEW BY MARKET


FY24 NET SALES: JPY 26,223 MM / USD 182.6 MM, -11.1% YOY (COMPARABLE -12.8%)

- The decrease in Japan and Korea was attributed to channel optimization in both markets to allow for a better focus on and service to the larger and more relevant retailers. This has led to temporary sales decline from distributors and wholesalers yet profitability and cashflow improved.
- China experienced a slight decline of 3.7% as the overall economy and retail market sentiment continued to experience downward pressure.



NET SALES MIX BY MARKET

HONMA 2023/2024 ANNUAL RESULTS



Note (1) Sales from South Korea recorded a first time decline of 15.5%, mainly due to the Group's decision to optimize its distribution network prior to its new products launch in the first quarter of 2024.

Note (2) North America and Europe recorded decline in sales by 38.2% and 18.3%, respectively, due to continued negative impacts from last year's adjustments in distribution network; such adjustments aim to focus on a smaller yet premier group of accounts

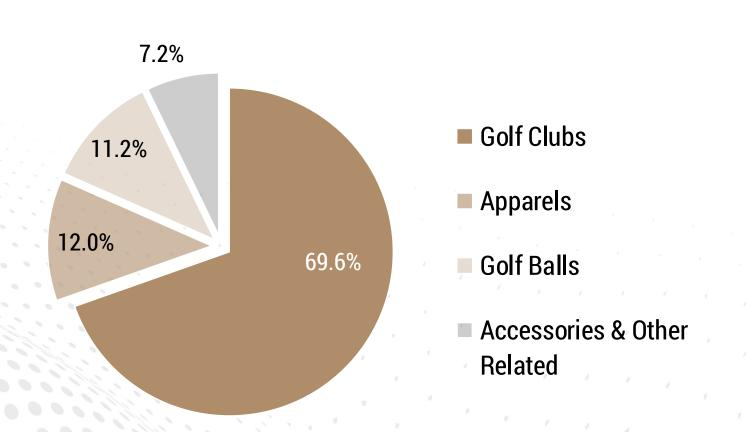
Note (3) Sales from Other Regions dropped by 28.7%, mainly due to unfavourable local currency depreciation against U.S. dollar and weakened purchasing interest and power

PERFORMANCE OVERVIEW BY PRODUCT CATEGORY

FY24 NET SALES: JPY 26,223 MM / USD 182.6 MM, -11.1% YOY (COMPARABLE -12.8%)


- Although facing multiple challenges within the industry, revenue from BERES golf clubs rose by 19.6% in Japan and revenue from BeZEAL 3 went up by 6.0 times across different markets, reconfirming HONMA's strong brand equity and its ability to withstand economic challenges.
- Apparel sales went up by 4.9% while gross profit margin increased 16.8PP to 43.5% thanks to successful new product launches, as well as continued marketing and branding campaigns to drive consumer awareness.
- Sales from golf balls slightly decreased because of upward price adjustment in the face of continued currency pressure.

NET SALES MIX BY PRODUCT CATEGORIES









GOLF CLUBS

NET SALES -15.1% TO JPY 18,257 MILLION / 127.1 USD MM GROSS MARGIN +0.9PP TO 60.3%

- net sales came down mainly due to economic instability and adjustments in HONMA's distribution strategies in Japan and Korea.
- gross profit margin went up thanks to continued price management and manufacturing cost improvements.

APPARELS

NET SALES +4.9% TO JPY 3,158 MILLION / 22.0 USD MM GROSS MARGIN +16.8PP TO 43.5%

• apparel sales in mainland China up by 23.2% in spite of overall weakening in consumer sentiments.

GOLF BALLS

NET SALES -0.2% TO JPY 2,936 MILLION / 20.4 USD MM GROSS MARGIN -5.9PP TO 23.4%

 down due to temporary impact from following upward retail price adjustment to cope with Japanese Yen depreciation in Japan.



ACCESSORIES

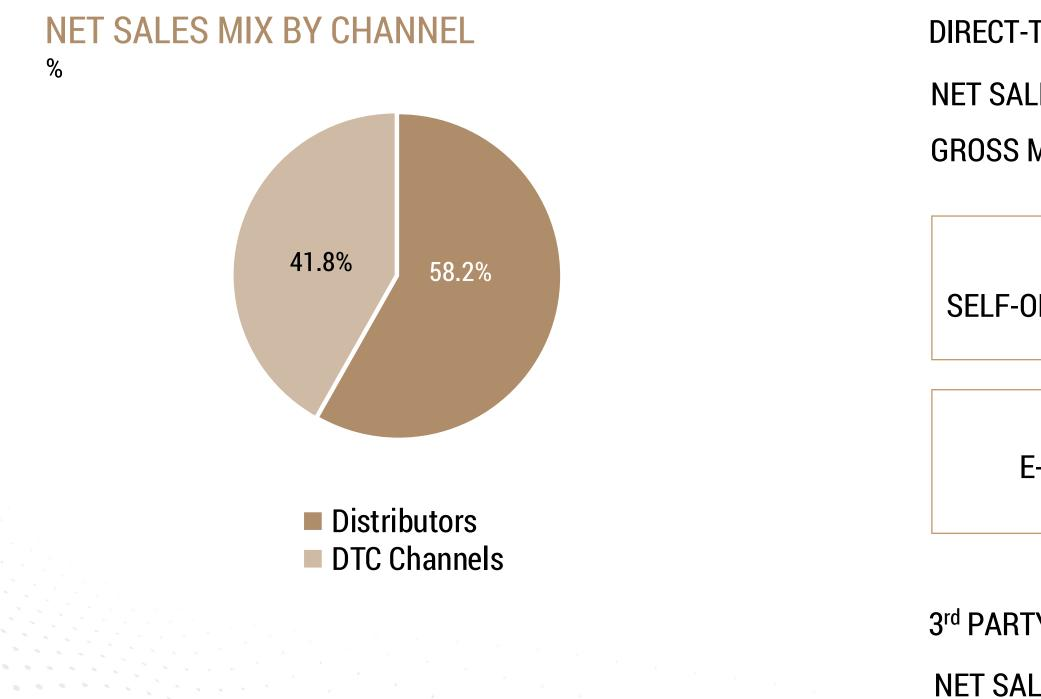
NET SALES -7.8% TO JPY 1,872 MILLION / 13.0 USD MM GROSS MARGIN -7.5PP TO 19.6%

• primarily caused by constrained sales in Japan to protect margin.



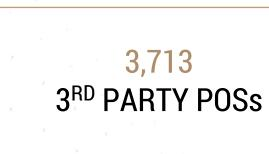
PERFORMANCE OVERVIEW BY CHANNEL

FY24 NET SALES: JPY 26,223 MM / USD 182.6 MM, -11.1% YOY (COMPARABLE -12.8%)



GROSS MARGIN -4.1PP TO 47.2%

3,713



HONMA 2023/2024 ANNUAL RESULTS

DIRECT-TO-CONSUMER CHANNELS

NET SALES +7.2% TO 10,952 JPY MILLION / 76.3 USD MM

GROSS MARGIN +7.0PP TO 56.8%

95 OPERATED STORES	 Net +5 new locations, mainly located on prime golf courses in China Sales from Japan +16.0%; sales from Mainland China +15.7% Continued optimization of design, merchandising and consumer experience
E-COMMERCE	 Operating in China, Japan and the US Total net sales +17.4% Robust sales growth in all 4 markets: China +15.3%, Taiwan +83.0%, Japan +16.3%, US +32.3%

3rd PARTY RETAILERS AND WHOLSALERS

NET SALES -20.8% TO JPY 15,271 MILLION / US 106.3 MM

Sales decreased primarily due to weakened economic environment in China and a refocus of HONMA's distribution footprint in multiple markets, esp. Korea with a third-party POSs decrease by 51.

O3 BUSINESS HIGHLIGHT



HONMA GROWTH STRATEGY: "SINGLE BRAND, MULTI-CATEGORIES & ASIA-FOCUSED"

The Group strategically focuses on the development of its home markets in Asia and the marketing of its exquisite product offerings targeting super-premium and premium-performance segments.

THE THREE PILLARS OF HONMA'S GROWTH STRATEGY

PRODUCT

GOLF CLUBS

- **Combines top-notched Japanese craftsmanship** with world standard innovative technologies
- Strengthened focus on super-premium and premium-performance segments
- Enriched premium-performance products targeting golfers with 8-20 handicaps
- Unique product offerings designed for social media savvy female golfers

NON-CLUB PRODUCTS

- Steady advancement of ball and accessory businesses in premium consumer segments
- Nurturing apparel business in the fast growing home markets, aiming both golfers, as well as a wider spectrum of active and outdoor-inspired populations

- elements
- Further penetration into premium-performance segment by adding quality retailers and POSs
- Continue investing into the brand's digital ecosystem and HONMA's private sphere, following fundamental change in consumer behavior and business environment post COVID-19



CHANNEL

Continuously upgrading HONMA's retail presence with primer locations, new retail visual identity, design concept and consumer experience

BRANDING AND CONSUMER ENGAGEMENT

- Re-defining HONMA brand as a dynamic, relevant and premium golf lifestyle brand among younger and internet-savvy golfers.
- Offering 360 degree HONMA brand experience across all consumer touch points both offline and online, pursuing golfers in super-premium and premium-performance segments
- Rejuvenated **TEAM HONMA** with younger and uprising athletes, coaches and influencers to create a unique community culture
- Enhanced CRM system to better understand consumers and nurture loyalty
- Focused marketing and PR activities across all markets



PRODUCT: UNIQUE CLUB PORTFOLIO REPRESENTING JAPANESE CRAFTSMANSHIP AND INNOVATIVE TECHNOLOGY

FOCUSING ON SUPER-PREMIUM AND PREMIUM-PERFORMANCE CONSUMER SEGMENTS

SUPER-PREMIUM



BERES 09 Launched in Feb 2024



T//WORLD

TW767 Coming in late 2024

BERES NX Launched in Nov 2022



TW757 Launched in Mar 2022

FOR SERIOUS GOLFERS HANDICAP 0-12

HONMA 2023/2024 ANNUAL RESULTS

PREMIUM-PERFORMANCE

OTHER CLUB PRODUCTS

PUTTERS, COUNTRY SPECIFIC MODELS, **SPECIAL EDITIONS**

BeZEAL 3 Launched in Feb 2024





SAKATA LAB **NAVIGATION** Putters Launched in Dec 2023



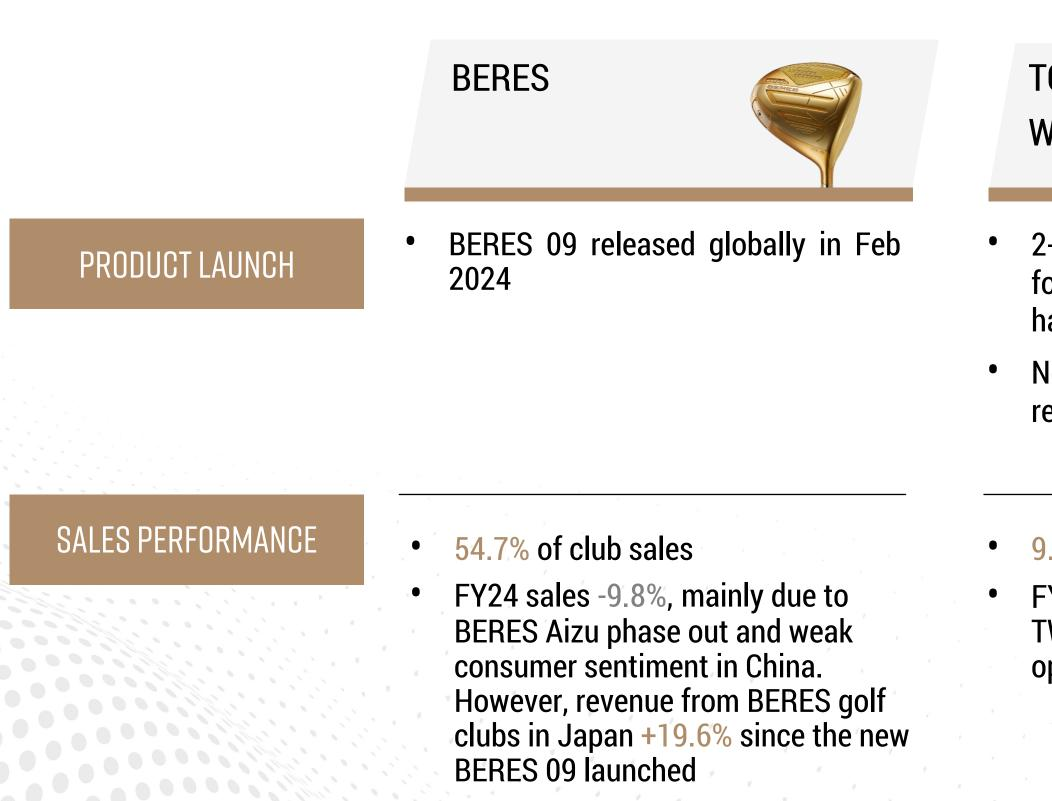


FOR YOUNGER FEMALE GOLFERS

PRODUCT: UNIQUE CLUB PORTFOLIO REPRESENTING JAPANESE CRAFTSMANSHIP AND INNOVATIVE TECHNOLOGY

FOCUSING ON SUPER-PREMIUM AND PREMIUM-PERFORMANCE CONSUMER SEGMENTS

- The newly launched BERES 09 and BeZEAL 3 has achieved great success, reconfirming HONMA's strong brand equity, and its ability to withstand economic challenges
- In FY2024, golf club sales -15.1% to JPY 18,257 million, mainly due to phase out of BERES Aizu and TW757, and third-party channels optimization
- Overall club gross margin +0.9 pp to 60.3%, primarily due to continued price management, manufacturing cost improvements and channel optimization



TOUR WORLD



- 2-proned product approach designed for avid golfers with single and double handicaps respectively
- Next generation of Tour World to be released in late 2024

OTHERS



- Country specific models, special editions and putters
- BeZEAL 3 released in Feb 2024
- SAKATA LAB PUTTERS released in Dec 2023

9.4% of club sales

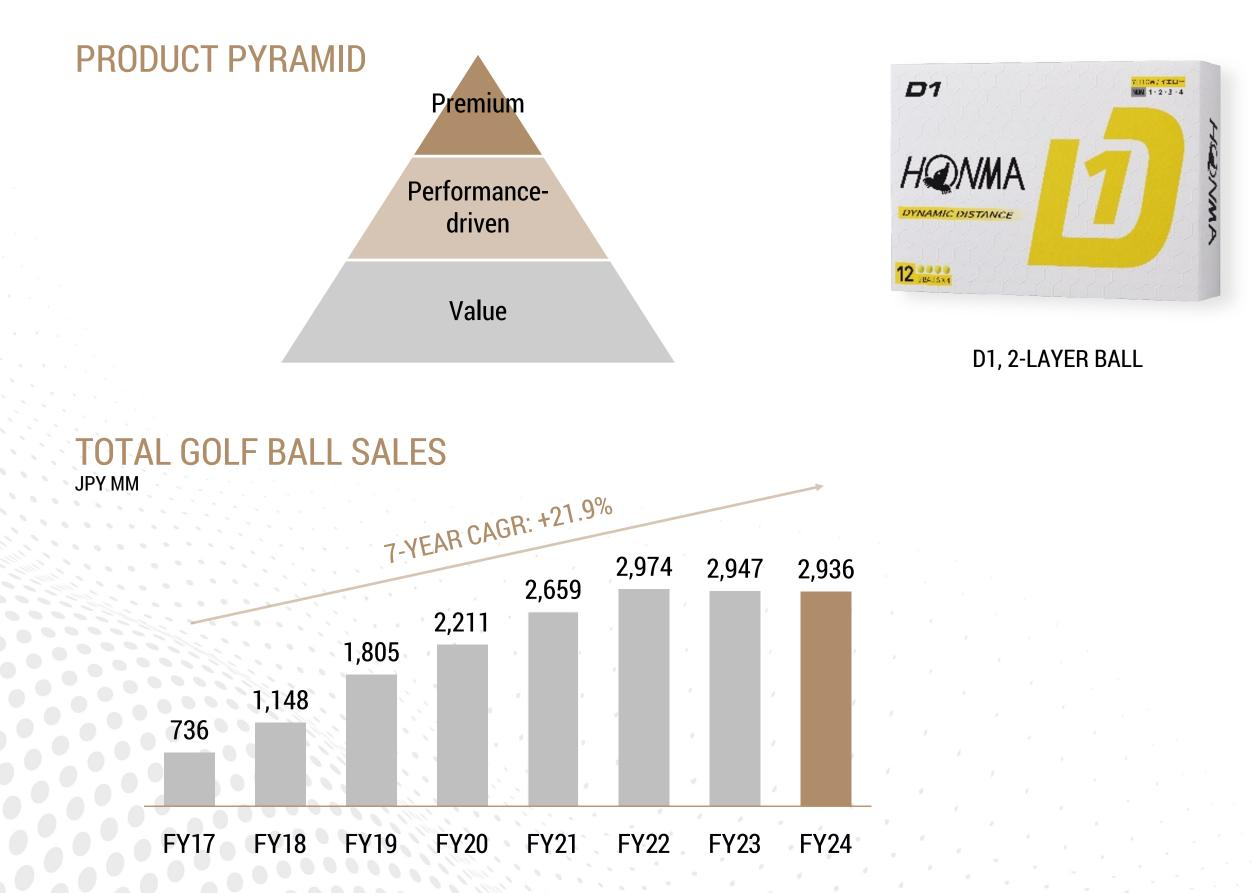
FY24 sales -46.8% mainly due to TW757 phase out and distribution optimization in several markets

- 36.0% of club sales
- FY24 putters sales +19.6%, sales from BeZEAL 3 rose by 6.0 times
- All-time favorite to consumers who are looking for extinguished and exquisite cosmetics

PRODUCT: CONTINUED PIVOTING SALES GROWTH IN GOLF BALLS

UPWARD RETAIL PRICE ADJUSTMENT TO FURTHER STRENGTHEN BALL'S PRODUCT PYRAMID

- Golf ball sales declined marginally by 0.2% YOY to JPY 2,936 million; gross margin decreased by 5.9PP to 23.4% following continued currency depreciation and cost pressure.
- Sales from golf ball declined due to upward retail price adjustment, implemented to cope with Japanese Yen depreciation over the last few years. Gross profit margin continued to be under pressure.
- Golf ball sales from SEA and China + 62.7% and + 9.4% respectively.



HONMA 2023/2024 ANNUAL RESULTS

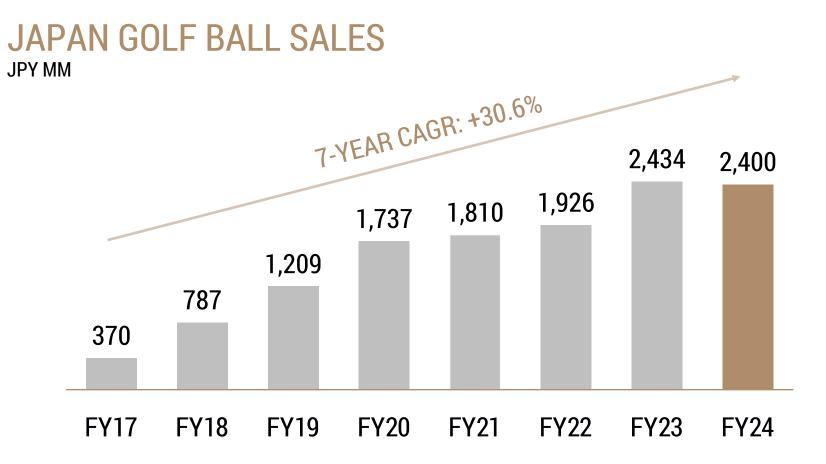
eased by 5.9PP to 23.4% following continued currency depreciation and cost pressure.



TW-X, TW-S , 3-LAYER BALL



BERES 5 STAR, 6-LAYER BALL



PRODUCT: NURTURING APPAREL BUSINESS TO BUILD A LEADING GOLF LIFESTYLE BRAND

APPAREL SALES +4.9% YOY TO JPY 3,158 MILLION GROSS MARGIN +16.8 pp TO 43.5%

- Sales from mainland China +23.2%; sales from SEA +618.8%, mainly due to entry into Indonesia
- **3 product lines** catering to the distinctive requirements of golfers and outdoor enthusiasts in Asia, both on-course and off-course
- Quality retail footprints with optimized store operation, merchandise planning and upgraded display
- Continued investment into digital marketing and Ecommerce capabilities on the back of one digital eco-system
- **Crossover collections** collaborating with trendy Japanese designer and iconic IP to drive brand awareness and appeal to the younger generation



Tour-inspired professional golf wear featuring high-tech functional fabrics and 3D synchronized cutting

Trendy athleisure wear targeting active and outdoor enthusiasts, featuring fashionable and diverse designs and details

APPAREL COLLECTION CONSISTING OF 3 DISTINCTIVE PRODUCT LINES TARGETING PREMIUM PERFORMANCE AND FASHION ATHLETIC CONSUMER SEGMENTS

HONMA **PROFESSIONAL GOLF LINE**

Tour-inspired professional golf wear featuring high-tech functional fabrics and 3D synchronized cutting




FASHION GOLF LINE

HONMA **URBAN ATHLEISURE LINE**













CHANNEL: 360-DEGREE BRAND EXPERIENCE BUILT INTO NEW RETAIL SPACE AND ENVIRONMENTS

DIRECT-TO-CONSUMER RETAIL CHANNELS ACT AS BRAND EXPERIENCE HUBS ACROSS ALL MARKETS

- Sales from self-owned channels +7.2% to JPY 10,952 million
- Retail sales from Japan +16.0%; sales from mainland China +15.7%
- 95 self-owned stores, net increase by 5; newly opened 17 stores, all of which are in Asia

THIRD-PARTY RETAILERS AND WHOLESALERS FOCUS ON A SMALLER BUT PREMIER GROUP OF ACCOUNTS AND CONTINUED TO DRIVE PENETRATION

- Sales from third-party -20.8%
- Number of POSs declined by 4 to 3,713, esp. in Korea, with a third-party POSs decrease by 51.
- Sales decline was primarily due to sales decrease in Japan, Korea, and China (including HK and Macau), mainly due to continued distribution footprint optimization



CHANNEL: FURTHER EXPANDING DIGITAL ECO-SYSTEM AND PRIVATE SPHERE TO BOOST CONSUMER LOYALTY

FUELED BY UP-TO-DATE CONTENT MARKETING ON SOCIAL MEDIA AND CRM PLATFORMS

E-COMMERCE SALES GREW BY 17.4% **DRIVEN BY ACCELERATED INVESTMENT IN DIGITAL** MARKETING WITH A FULL-CHANNEL APPROACH

- E-commerce platforms in major markets
 - China: Tmall, JD, Wechat Store, Douyin, and DU, newly opened the RED
 - Japan & US: self-operated E-commerce site
- Actively pursuing an E-commerce growth strategy on open and private platforms
 - Dedicated E-commerce team and marketing resources
 - Social media campaigns generating traffic to online stores
 - Search engine optimization and in store visual updates
 - Full channel CRM system to upgrade loyalty program and improve consumer experiences
 - Livestream sales campaign to attract internet-savvy consumers in China

T-MALL FLAGSHIP STORE

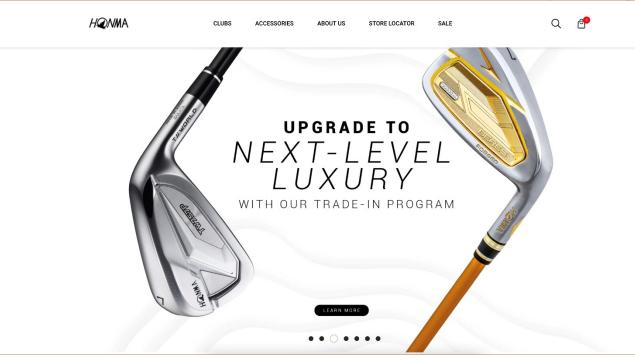


AT OFFICIAL ACCOUNT & STORE

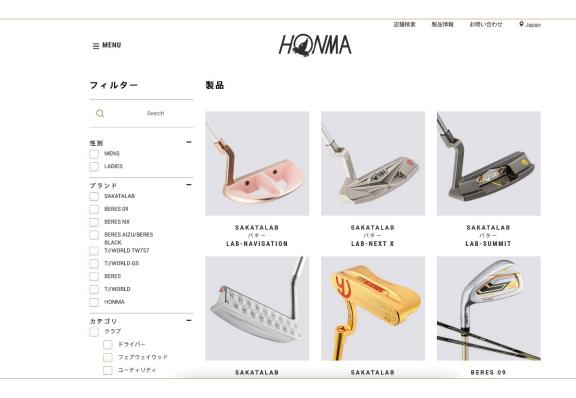



10:20 0 0	.ul ≎ 90
<	Q
HQNMA 中间高尔夫(上 上海	鄂尔夫 :海)有限公司 🔷
HONMA中国官方账号 > 48 篇原创内容 视频号: HONMA高尔夫 4个朋友关注	
已关注公众号	发消息
消息 视频号 服务 ≡	
今天 BERES 09 礼赞父爱时 阅读419 赞6	ж
6月6日 618 HONMA年中挚礼 阅读841 赞8	回馈
5月30日 2024HONMA杯 首站 阅读1568 赞 30	奢耀收杆

US E-COMMERCE SITE



JAPAN E-COMMERCE SITE



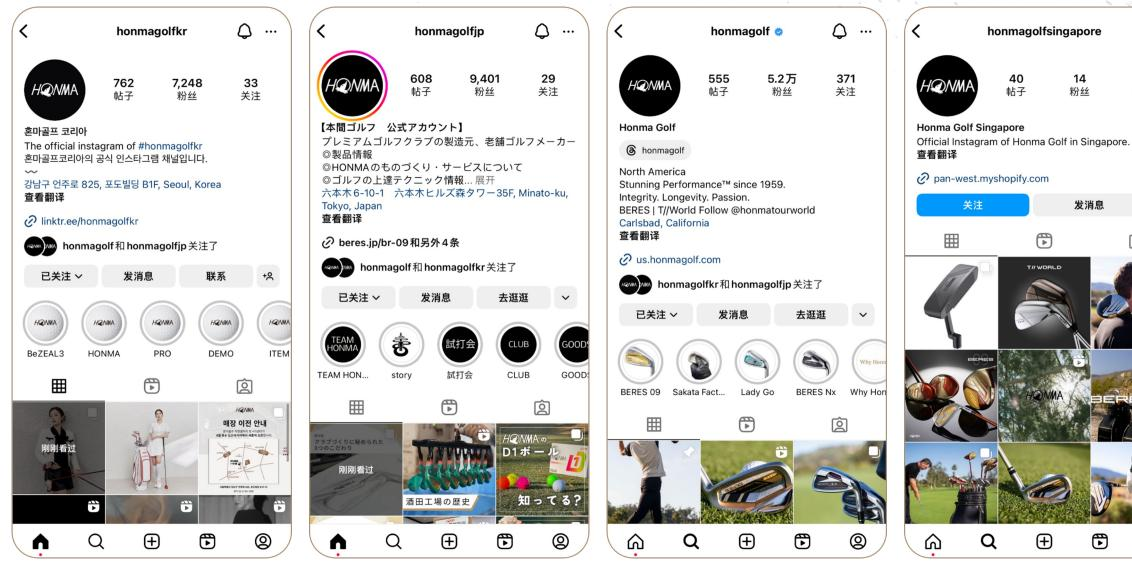


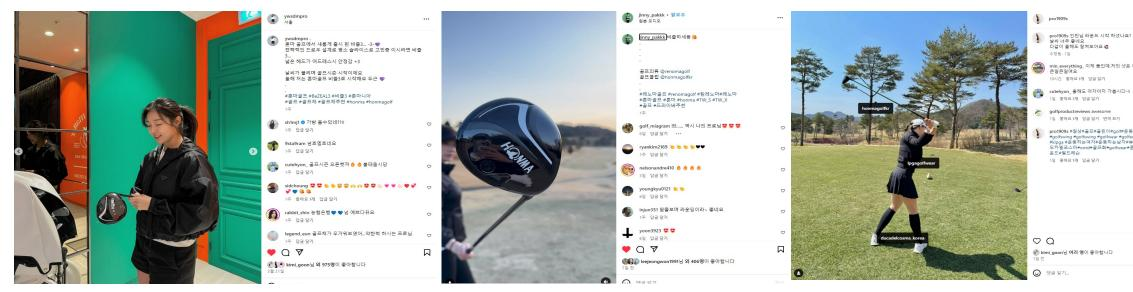
CONTINUOUSLY DRIVE BRAND AWARENESS ACROSS ALL MARKETS

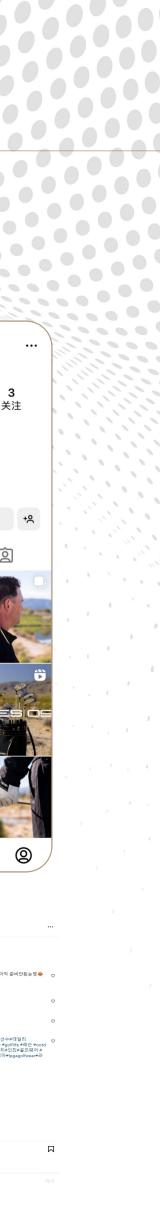
DIGITALIZED CONTENT MARKETING THROUGH RELAUNCHED GLOBAL WEBSITE & SOCIAL MEDIA PLATFORMS RELEVANT TO EACH MARKET

- Frequently updating digital marketing content on HONMA's global website as well as social platforms, such as Instagram, Facebook, Wechat, Weibo, etc
- Content collaboration with pros, influencers and celebrities on various digital platforms
 - To convey consistent brand image and enhance brand awareness across all markets
 - To recruit and engage with younger and internet-savvy consumer
 - To generate traffic from digital platform to offline retail stores
 - To own the entire consumer experience and data












CONTINUOUSLY DRIVE BRAND AWARENESS ACROSS ALL MARKETS

CUSTOMER EVENTS 3,564 EVENTS, 53,230 PARTICIPANTS

- Customer events are important customer touch points for HONMA
- These events were mainly held on golf courses with dedicated fitters
- Brand experience integrating and retail activities targeting consumers in super-premium and premium-performance segments
- Key to the continued enhancement of HONMA's brand and product awareness and consumer engagements









CONTINUOUSLY DRIVE BRAND AWARENESS ACROSS ALL MARKETS

SPONSORING 6 PROFESSIONAL PLAYERS PLUS A WIDE NETWORK OF HONMA BRAND AMBASSADORS AND COACHES

• Renewed endorsement strategy to recruit younger and uprising athletes in Asia with visible social media followings, so as to address and engage with the performance-driven audience, especially younger and avid golfers amid the promising trend of golf development in Asia

TEAM HONMA WINNING CHAMPIONSHIP IN PROFESSIONAL TOURS



TEAM HONMA IN MARKETING AND CUSTOMER ACTIVITIES





CONTINUOUSLY DRIVE BRAND AWARENESS ACROSS ALL MARKETS

OTHER BRAND PR & MEDIA EXPOSURE

Actively reinforcing HONMA's brand image through continued media exposure and collaboration with brand ambassadors and social celebrities. \bullet

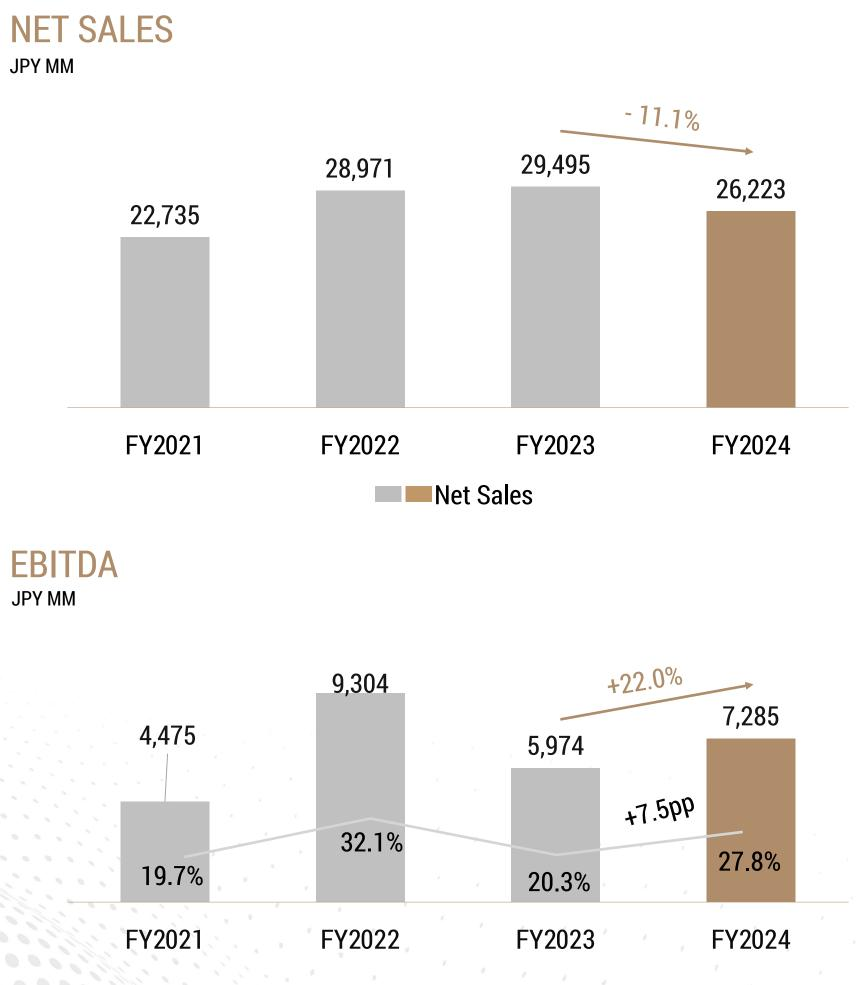




04 FINANCIAL REVIEW



RESILIENT PERFORMANCE AND IMPROVEMENTS UNDER A CHALLENGING ENVIRONMENT

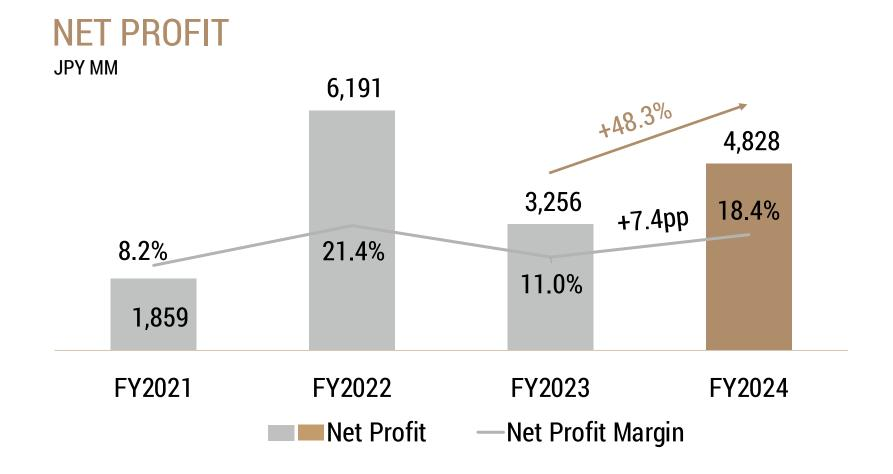


EBITDA EBITDA Margin

HONMA 2023/2024 ANNUAL RESULTS

GROSS PROFIT & GROSS MARGIN JPY MM

-10.4% 15,686 14,988 13,433 11,445 +0.4pp 54.1% 51.2% 50.8% 50.3% FY2024 FY2021 FY2022 FY2023 Gross Profit -Gross Margin



CONTINUED OPEX OPTIMIZATION TO RESOURCE TO WIN

SG&A EXPENSES BRIDGE

JPY MM

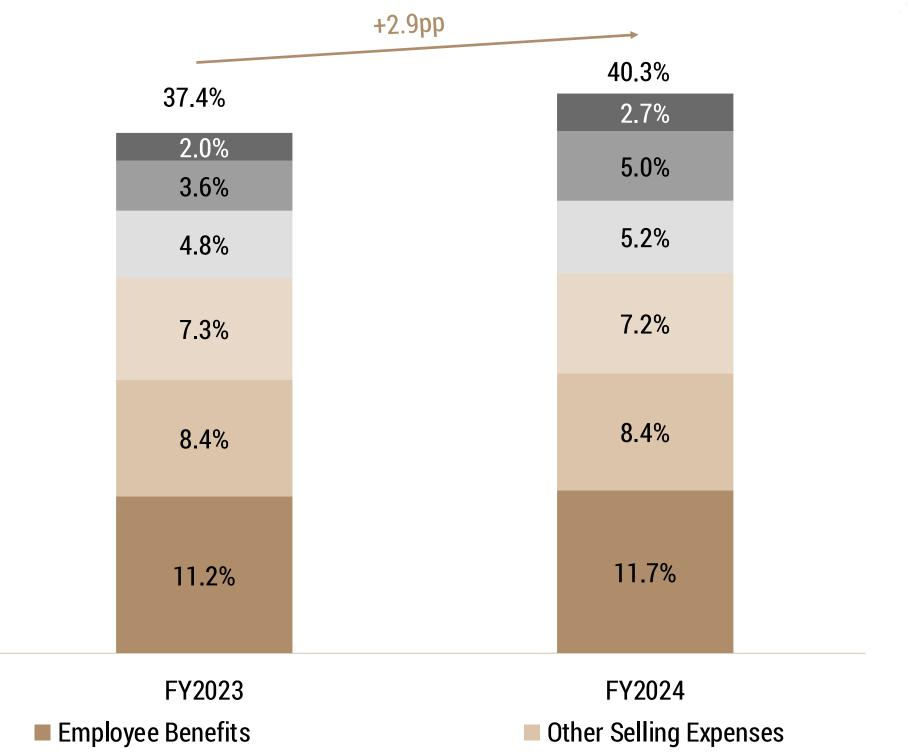
TO ENHANCE AS WELL AS TO MITIGATE NEGATIVE IMPACT FROM GLOBAL ECONOMIC UNCERTAINTY

11,020 10,547 131 264 -250 -283 -289 -47 -4.3% Admin Etbenses 460 FLOENSES Other Selling Rental Fees 4002 4202 Employee benefits F12023 right of use assets

HONMA 2023/2024 ANNUAL RESULTS

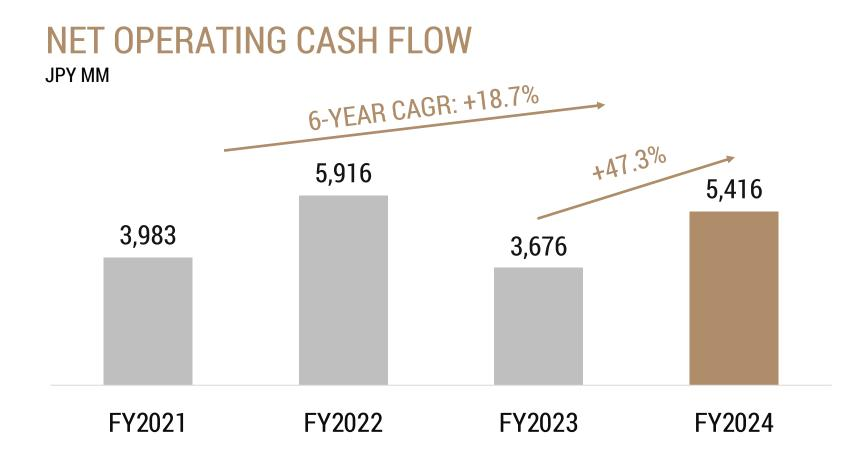
SG&A EXPENSES BREAKDOWN

AS % OF SALES

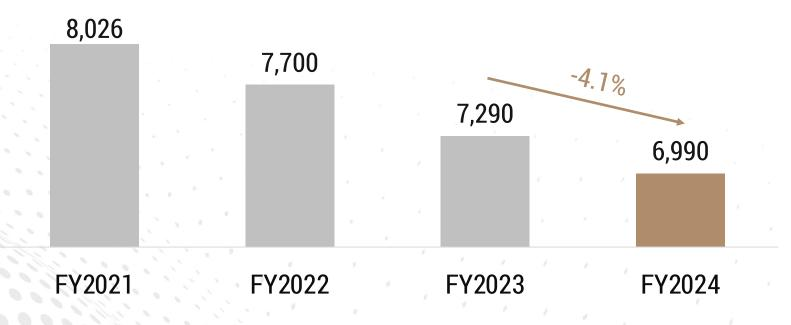


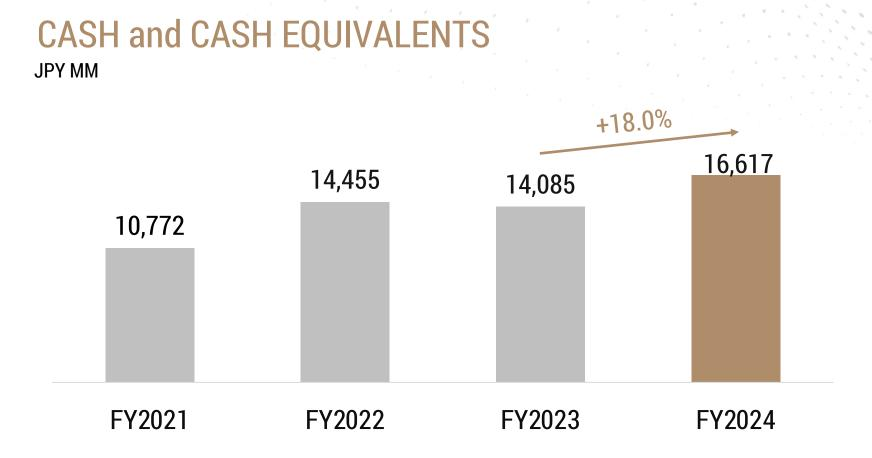
- Advertising & Promotion Expenses
- Depreciation of Right-of-Use Assets
- General & Administrative Expenses
- Rental Fees

HEALTHY BALANCE SHEET AND STRONG OPERATING CASHFLOW

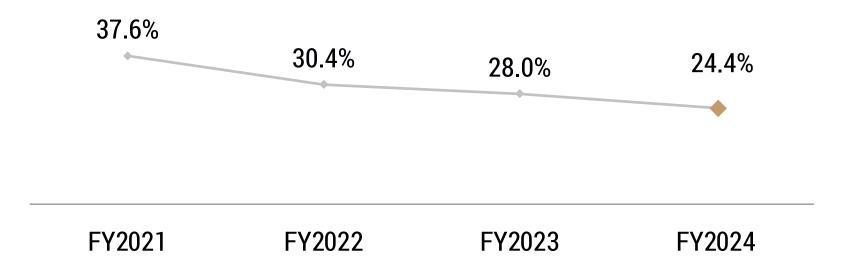


INTEREST-BEARING LIABILITIES JPY MM





INTEREST-BEARING LIABILITIES / TOTAL EQUITY %

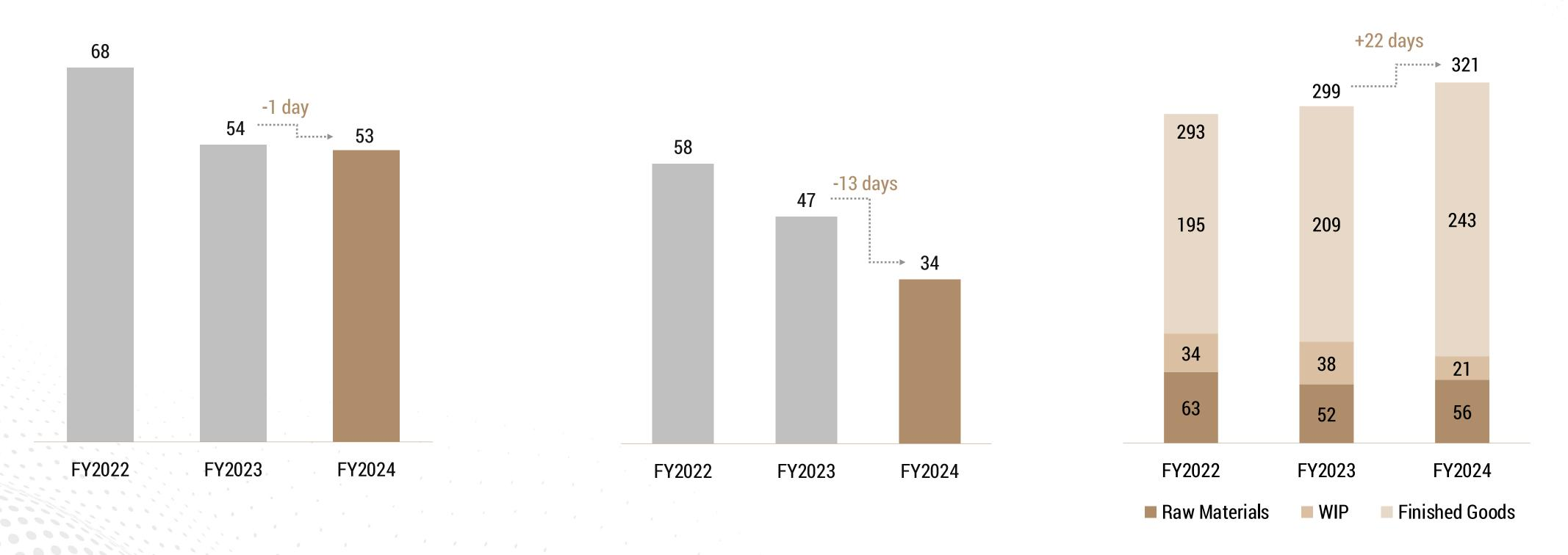




CONTINUOUSLY IMPROVING WORKING CAPITAL EFFICIENCY

RECEIVABLES TURNOVER DAYS ⁽¹⁾ DAYS

DAYS



PAYABLES TURNOVER DAYS ⁽¹⁾

INVENTORY TURNOVER DAYS (1 DAYS

Note

(1) Turnover days are calculated using the average of the opening and closing balance of the relevant periods

OJ5 OUTLOOK



OUTLOOK

FOR THE YEARS AHEAD

HONMA will continue executing its growth strategies to build a world-leading golf lifestyle company, leveraging its unique brand legacy, innovative technologies and exquisite Japanese craftsmanship, and optimized distribution network.

We intend to continue pursuing the following in the years ahead:

- a) Sustainably improve and transform HONMA brand value into customer loyalty.
- Continuously increase the Group's market share in home markets by maintaining its b) leading position in the super-premium segment while making solid inroads into the fastgrowing premium-performance segment.
- Nurturing complementary non-club product lines to provide customers with a complete C) golf lifestyle experience.
- d) Anchoring sustainable growth in North America and Europe based on the updated product and distribution strategy.
- e) Continue product innovation and development to cater for latest market trends.

CHALLENGES

The golf industry will continue to face multiple challenges in the near future, including

- more intense competition as retailers were struggling with higher than expected inventories and sluggish consumer demand
- sustained global economic and geo-politial uncertainties
- supply chain challenges as a result of labour shortage and increase of raw material price

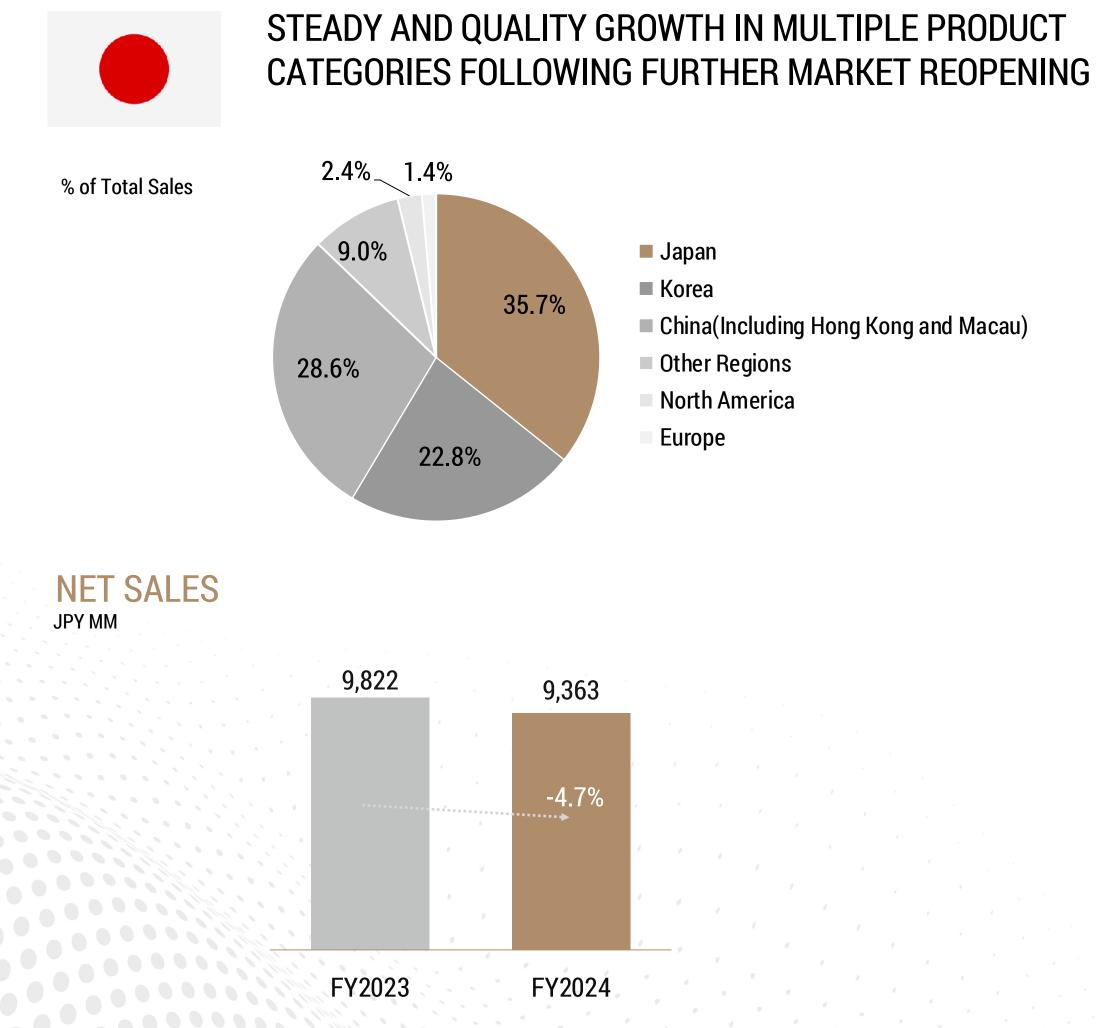
In face of such challenges, the Group is confident in its ability to mitigate the adverse impacts of such uncertainties and will seize every possible opportunity to preserve cash, to optimize its operational efficiencies in order to foster a solid foundation for the mid- and long-term development with respect to its brand, products, distribution channel, employees and supply chain.



06 APPENDIX



HOME MARKET JAPAN



MARKET

- 2nd largest golf equipment market in the world
- Total golf product market size approximates to USD 1.7 billion in 2021 ⁽¹⁾
- 2,200 golf facilities, representing half of the total facilities in Asia ⁽¹⁾
- In 2022, 8.1 million 9 & 18 hole golfers (know as on-course golf players), around 6.4% of total population in Japan⁽²⁾

FY24 FULL YEAR PERFORMANCE HIGHLIGHT

NET SALES -4.7% GROSS PROFIT MARGIN +5.8PP

- Golf club sales -4.5% due to optimization of distribution networks, while BERES club family sales +19.6% thanks to successful activation of BERES 09. Sales of putters +97.7% thanks to new products launch
- Sales from self-operated stores +16.0%

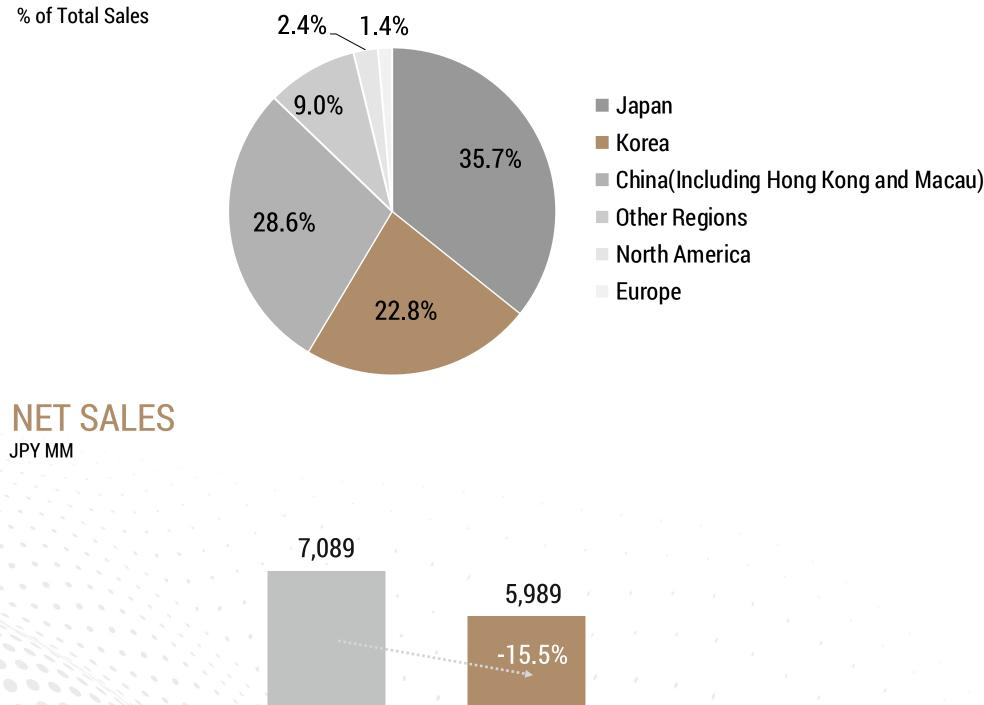
Note

- (1) Source: 2021 Yano's White Paper on Golf Industry, Japan
- (2) Source: The R&A Global Golf Participation Report 2023

HOME MARKET KOREA



ONGOING CHANNEL OPTIMIZATION FOR BETTER PREPARATION ON PREMIUN-PERFORMANCE SEGMENT EXPANSION



FY2024

FY2023

HONMA 2023/2024 ANNUAL RESULTS

MARKET

- Fast growing and under-penetrated market
- 3rd largest golf market in the world with USD 3.9 billion golf apparel sales and USD 1.1 billion golf equipment sales in 2022. In addition, Korean golfers spend more per capita on their golf equipment and apparel than any other country.^{(1).}
- In 2022, 5.4 million of 9&18 hole golfers (know as on-course golf players), around 10.4% of total population in Korea⁽²⁾

FY24 FULL YEAR PERFORMANCE HIGHLIGHT

NET SALES -15.5%

- Sales decrease was mainly due to the optimization of distribution network, which has led to a temporary decline in sales from wholesales
- BeZEAL club sales increased more than 1000 times, boosted by successful launch of BeZEAL 3 in early 2024

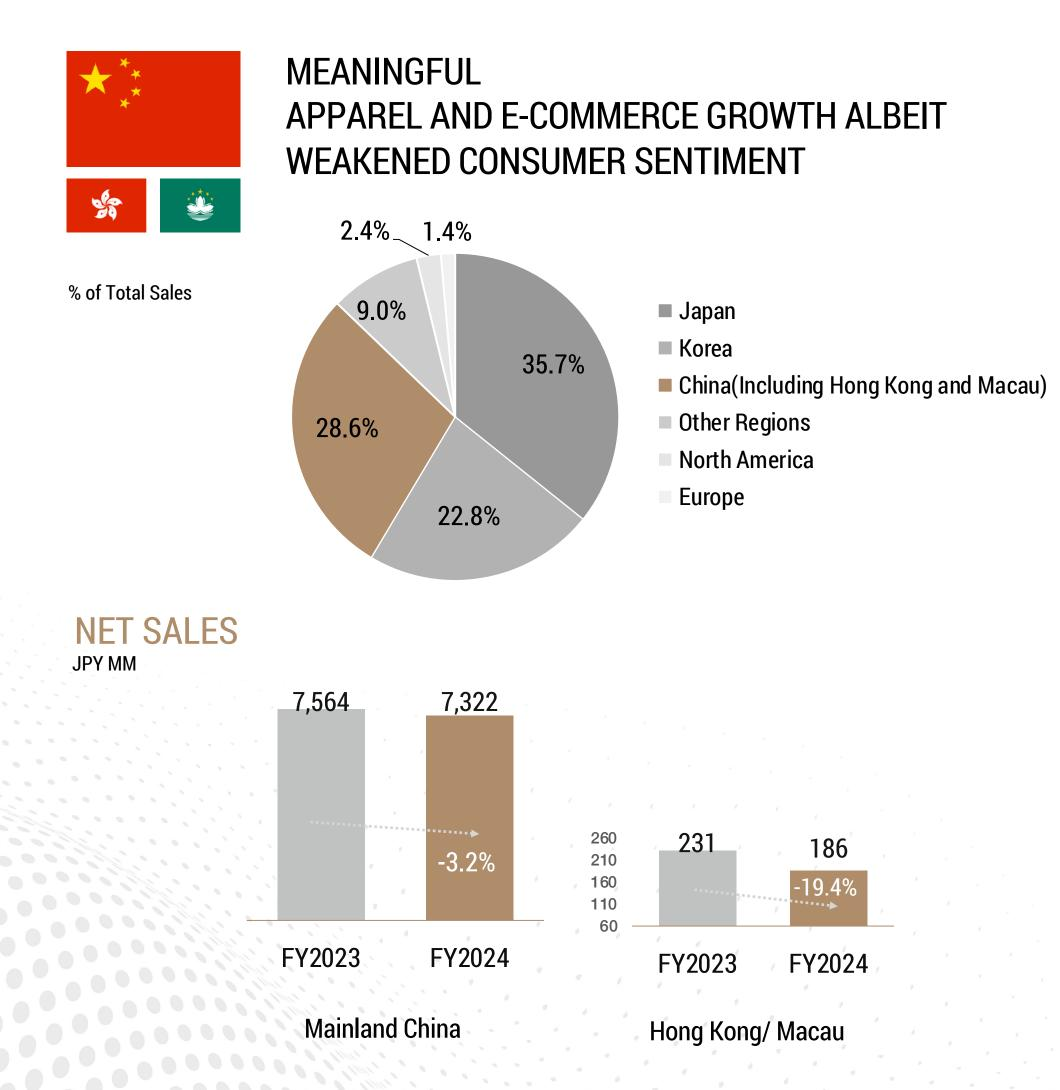
Note

(2) Source: The R&A Global Golf Participation Report 2023



⁽¹⁾ Source : Golf Datatech & Yano Research, 2023 World Golf Report

HOME MARKET CHINA (INCL. HK & MACAU)



HONMA 2023/2024 ANNUAL RESULTS

MARKET

- Dynamic market with an exciting uptrend in outdoor sports
- Emerging and fast growing golf industry
- 478 golf courses, expanding indoor facilities, around 1 million core golf population⁽¹⁾
- Solid and growing demand in active wear and fashion-athletic apparel

FY24 FULL YEAR PERFORMANCE HIGHLIGHT

NET SALES -3.7% GROSS PROFIT MARGIN +3.4PP

- Golf club sales -15.8% under the economic slowdown and weakened consumer sentiment while gross profit margin +12.1PP
- Sales from self-operated stores +15.7% (mainland China)
- Apparel sales +23.2% (mainland China) and gross margin reached 62.0%
- 'Flagship Store Plan' iconic stores set up as brand showroom at prime locations in the first tier cities with upgraded visual display

Note

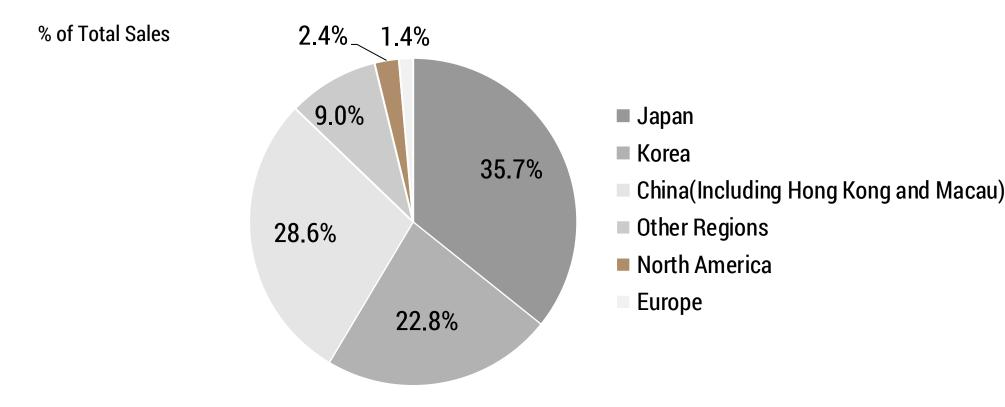
(1) Source : Forward Golf White Paper Report 2020



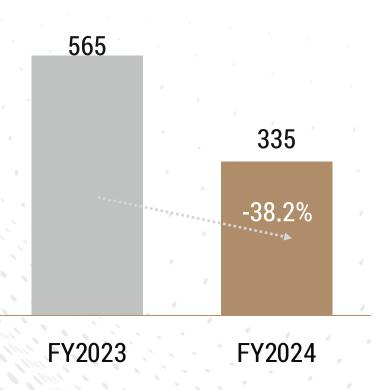
NEW MARKET NORTH AMERICA



BUILDING A UNIQUE DIRECT-TO-CUSTOMER DISTRIBUTION MODEL TO CAPTURE SUPER-PREMIUM AND PREMIUM-PERFORMANCE SEGMENT



NET SALES



HONMA 2023/2024 ANNUAL RESULTS

MARKET

- Largest golf market in the world with USD 7.7 billion golf retail sales, accounting for 38.6% of the global golf economy, and USD 5.3 billion golf equipment sales in 2022 ⁽¹⁾
- 25 million on-course golf participants and 27.9 million off-course participants (driving ranges, Topgolf venues, indoor simulators, golf in-school programs, etc.) in 2022⁽²⁾

FY24 FULL YEAR PERFORMANCE HIGHLIGHT

NET SALES -38.2%

- POS -1 to 344 in total
- Sales decline following the ongoing adjustment in distribution network in the US; such adjustment aims to shift the focus of operation on a smaller yet premier group of accounts

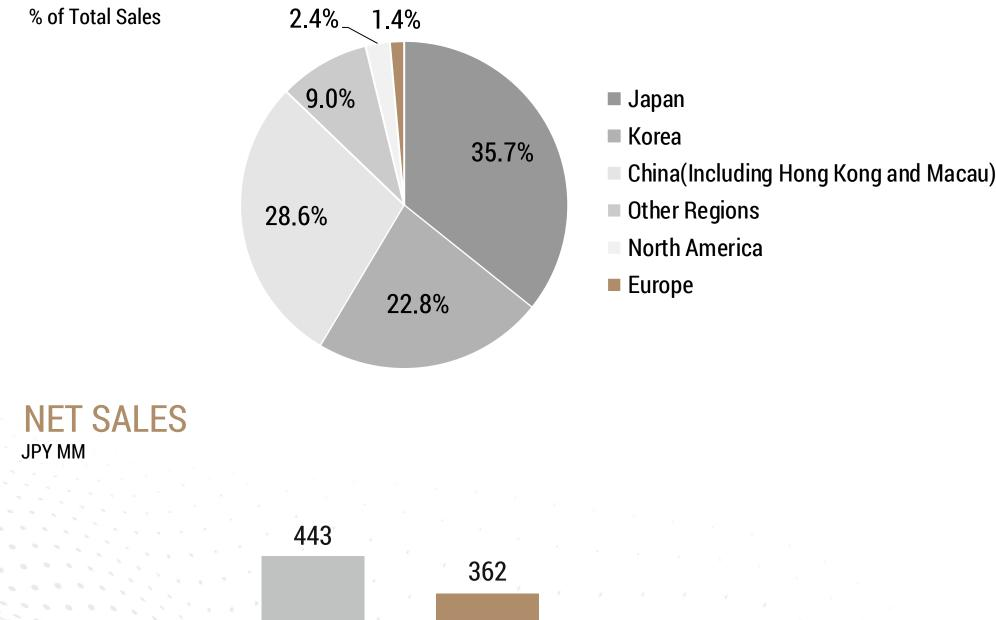
Note

- (1) Source : Golf Datatech & Yano Research, 2023 World Golf Report
- (2) National Golf Foundation (2017-2022). Golf Participation in the U.S., 2023 edition. Jupiter. FL

NEW MARKET EUROPE



IMPROVED MARGIN FOLLOWING CHANNEL ADJUSTMENT



18.3%

FY2024

FY2023

MARKET

- Mature but fragmented golf market
- England, Austria, Germany, France and Sweden in total accounts for around 12% of the world's golf equipment sales, which approximates to USD 1 billion ⁽¹⁾

FY24 FULL YEAR PERFORMANCE HIGHLIGHT

NET SALES -18.3% GROSS PROFIT MARGIN +12.4PP

- POS +94 to 129 in total
- Sales decline due to the negative impact from the change to the distribution model implemented last year
- Number of POS came back to a well-shaped 129 with a smaller but premier group of retail partners to pursue both sturdy growth and profitability in the region



Note

⁽¹⁾ Source : KGPA, Korea Golf Association 2017

CONSOLIDATED P&L

Consolidated Statement of Profit or Loss

Revenue	:
Cost of sales	-
Gross profit	
Other income and gains	
Selling and distribution expenses	
Administrative expenses	
Reversal of/(Provision for) impairment losses on financial assets	
Other (expenses)/income, net	
Finance costs	
Finance income	

Profit before tax

Income tax expense

Net profit

Earnings per share attributable to ordinary equity holders of the parent Basic and diluted

Non-IFRS Financial Measures **Operating Profit**

Net Operating Profit

Note

- (1) Operating profit is derived from profit before tax by (i) subtracting other income and gains, and (ii) adding other expenses.

HONMA 2023/2024 ANNUAL RESULTS

		1		
	For the twelve months ende	d 31 March		
2024		2023		YoY Change
JPY	%	JPY	%	%
	(In thousands, except f	or percentages and per sha	are data)	
	100.0	20 404 000	100.0	11 1
26,222,857	100.0 -48.8	29,494,999 -14,506,744	100.0 -49.2	- 11.1 -11.8
12,790,169	-40.0 51.2	-14,988,255	-49.2 50.8	-10.4
13,432,688				
2,673,958	10.2	515,365	1.7	418.8
-9,180,750	-35.0	-9,607,191	-32.6	-4.4
-1,389,752	-5.3	-1,381,057	-4.7	0.6
23,330	0.1	-31,923	-0.1	-173.1
-227,851	-0.9	-279,053	-0.9	-18.3
-190,436	-0.7	-124,990	-0.4	52.4
11,128	Less than 0.1%	13,463	Less than 0.1%	-17.3
5,152,315	19.6	4,092,869	13.9	25.9
-324,187	-1.2	-837,264	-2.8	-61.3
4,828,128	18.4	3,255,605	11.0	48.3
7.97		5.38		48.1
2,706,208	10.3	3,856,557	13.1	-29.8
2,726,336	10.4	2,922,546	9.9	-6.7

(2) Net operating profit is derived from net profit by (i) subtracting other income and gains, (ii) adding other expenses and (iii) adding impact on tax related to items (i) and (ii) above.



CONSOLIDATED BALANCE SHEET

Consolidated Statement of Financial Position

Assets

Non-current assets

Current assets

Total Assets

Liabilities

Non-current Liabilities Current Liabilities Total Liabilities

Net current assets Total assets less current liabilities Net Assets Total Equity

HONMA 2023/2024 ANNUAL RESULTS

Financial Position as at	
2024.3.31	2023.3.31
JPY	JPY
(In thousands, except for percentages and per share data)	
8,894,695	8,208,542
33,650,502	32,158,818
42,545,197	40,367,360
2,190,133	2,201,905
11,682,684	12,134,527
13,872,817	14,336,432
21,967,818	20,024,291
30,862,513	28,232,833
28,672,380	26,030,928
28,672,380	26,030,928
	· ·

Cash and cash equivalents at the beginning of year

Net cash flows generated from operating activities
Net cash (used in) investing activities
Net cash flows (used in) financing activities
Net increase in cash and cash equivalents
Net effect of foreign exchange rate changes
Cash and cash equivalents at the end of year

HONMA 2023/2024 ANNUAL RESULTS

For the twelve months ended 31 March	
2024	2023
JPY	JPY
(In thousands, except for percentages and per share data)	
14,084,742	14,454,554
5,416,118	3,675,831
-583,388	-570,757
-3,563,984	-3,644,436
1,268,746	-539,327
1,263,597	169,550
16,617,120	14,084,742





For more inquiries, Please contact

ir@honma.hk

